Side Plate(left):1pc



Side Plate(right):1pc



Back Plate(left):1pc



Back Plate(right):1pc

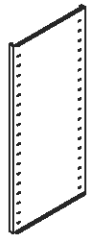

Left Interlayer:1pc

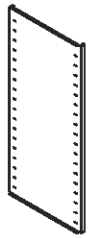

Right Interlayer:1pc



Top Plate:1pc

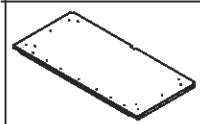

Bottom Plate:1pc

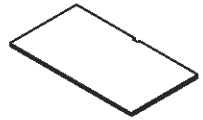

Inner Bottom Plate: 1pc

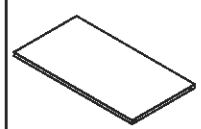

Shelf:1pc

Left Door:1pc

Right Door:1pc

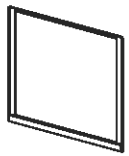

Door Frame:1Pc

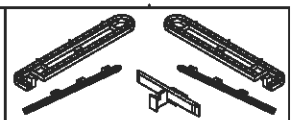

Slide Rail:2 sets Center Locater: 1pc

Self-tapping Screw (5x12):41pcs

Screw (4*8):10PCS

Key:2 pcs

Shelf Holder: 4pcs

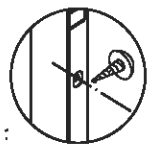

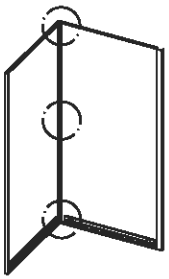

Bolt the side plate and back plate with self-tapping screws(5x10).

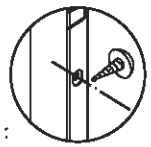

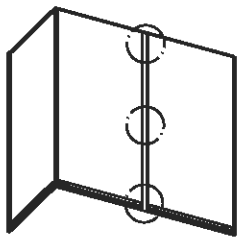

Bolt right back plate in the same way as the first step

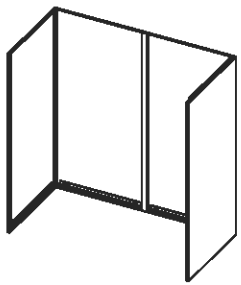

Bolt the other side plate in the same way

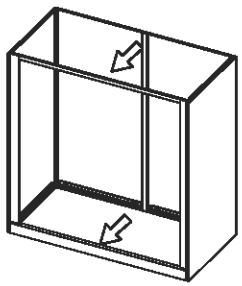

Fix the door frame onto both of the side plates



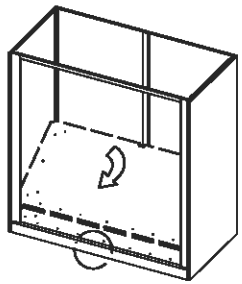

Install the bottom plate as the sign shows.



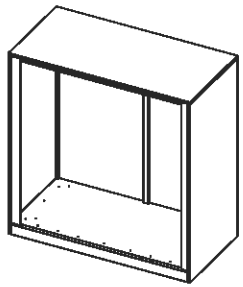

Install the top plate as the picture shows.

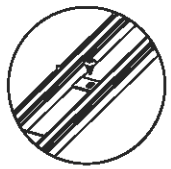

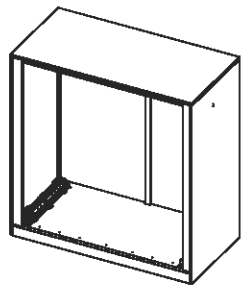

Install the lower slide rail onto the bottom plate.

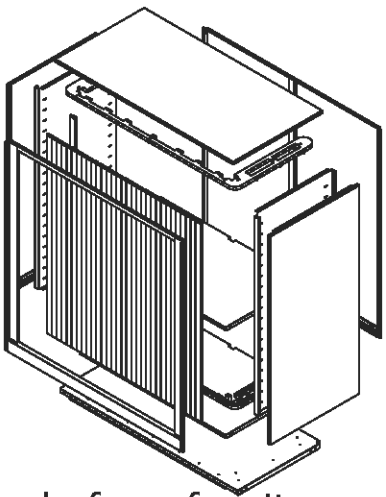

www.hefeng-furniture.com

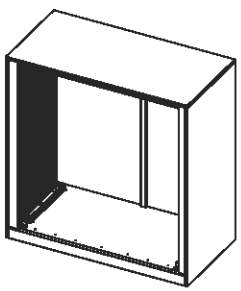

Install the shutter door,put the upper slide rail onto it and then fix them.

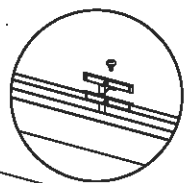

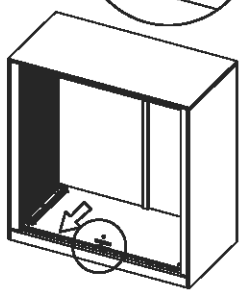

Install the rail and center locater as the sign shows.

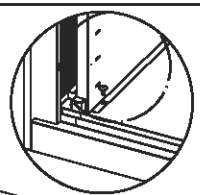

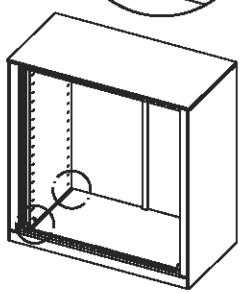

Bolt the interlayer with self-tapping screws(5x10).

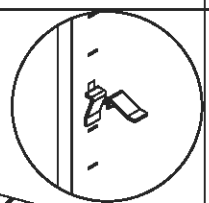

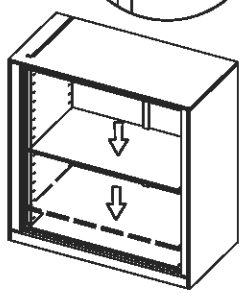

Install the shelf and inner bottom palte.

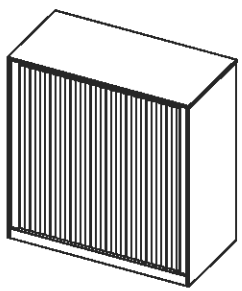

Installation complete.